

Contents

About This Collection & The Artist	3
Previous Installations	
Gallery 1 - Marble	8
Gallery 2 - Marble Tints	18
Gallery 3 - Art	23
Gallery 4 - Granite	24
Gallery 5 - Slate and Limestone	30

Digital Images Printed On Glass

Why restrict yourself to just colours on your glass?

With printed glass, you can let your imagination run riot!

There is no limit on how much wall space we can cover.

All glass printing is produced in our own workshops using the very latest digital printing techniques. The possibilities really are endless as almost any image can be printed onto glass.

Landscapes, sunrises or sunsets, family photos, images from photo libraries (maybe subject to copyright), logos and words; as long as it's a high resolution image, our state-of-the-art equipment can print it.

This means our printed glass can be used for an even wider variety of applications, for example:

- Kitchen splashbacks
- Wall art
- Table tops
- Signage
- Wall cladding
- Shower cubicles
- Furniture

ALL IMAGES © COPYRIGHT RICHARD OSBOURNE

About This Collection

These beautiful, Marble and Granite images have been photographed in super high resolution using state-of-the-art cameras and techniques. Most of the images are suitable for printing at up to 3m high allowing full wall cladding.

Printing on glass has much of the appearance of natural marbles and granites and it can be used in showers, kitchens and wet rooms without staining, water damage, mould or cleaning difficulties.

With printed glass Marble and Granite, you can have all the luxurious appearance of natural materials with real advantages over the originals:

- Cost effective
- Lighter
- Easy to clean
- Easy to install

- Non-porous
- Stain resistant
- More environmentally friendly
- Any size can be created



V10BG19 Statuary Marble

About The Artist



Photo by Alison Harrop

Richard Osbourne is a British photographic artist who specialises in creating art images that are printed at large sizes. A professional photographer since 2003, Richard's artworks are seen by over 8 million people in Britain every year: they are on the walls of hospitals, conference centres, offices, leisure centres and private homes.

Richard has created this unique Marble and Granite Collection to bring these beautiful materials to interiors, printed on glass and other substrates.





V10BG91 Antique Black Marble



V10BG87 Breccia Capraia Marble



V10BG88 Bianco Eclipsia Marble



V10BG108 Grey Slate Split Face



















V10BG90 Emerald Pearl Marble



V10BG92 Emperador Marble



V10BG101 Fossil



V10BG66 At The Reef



V10BG20 Shivakashi Granite Natural



V10BG33 Shark Fin



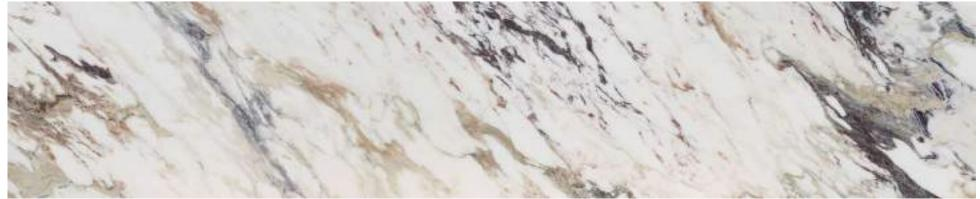
V10BG69 Seawave Granite Natural



V10BG42 Parchment



V10BG19 Statuary Marble 6:

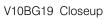


V10BG87 Breccia Capraia Marble



V10BG89 Estremoz Crema Marble 4:1







V10BG87 Closeup



V10BG89 Closeup Gallery 1 - Marble



V10BG94 Quartz Chip 2:1







V10BG86 Closeup



Gallery 1 - Marble



V10BG21 Daino Marble Natural 3:1

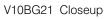


V10BG111 Café Eclipsia Marble 3:1



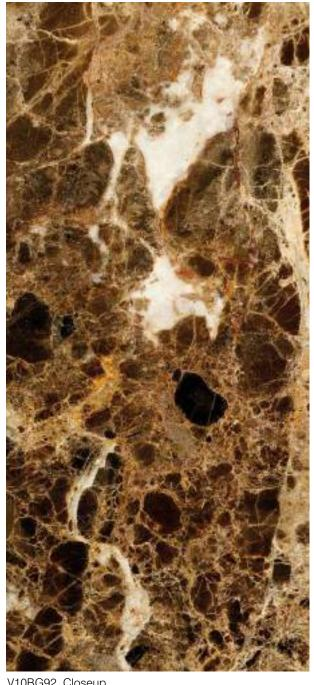
V10BG92 Emperador Marble 3:1







V10BG111 Closeup



V10BG92 Closeup

Gallery 1 - Marble



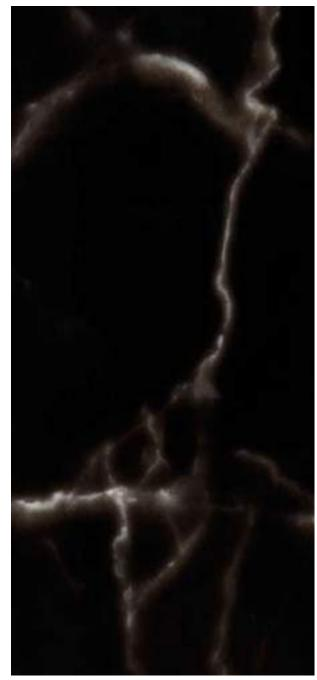
V10BG85 Statuary Marble Black 6:1



V10BG90 Emerald Pearl Marble 5:1



V10BG91 Antique Black Marble








V10BG90 Closeup



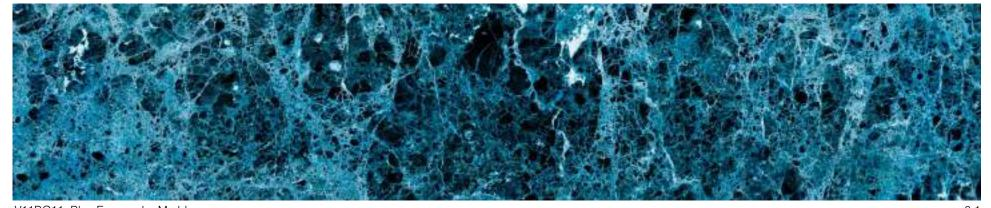
Gallery 1 - Marble



V11BG26 Black Quartz 2:1




V11BG10 Chocolate Pearl Marble 5:1




V11BG11 Blue Emperador Marble







V11BG10 Closeup


V11BG11 Closeup
Gallery 1 - Marble
















V10BG20 Shivakashi Granite Natural 4:

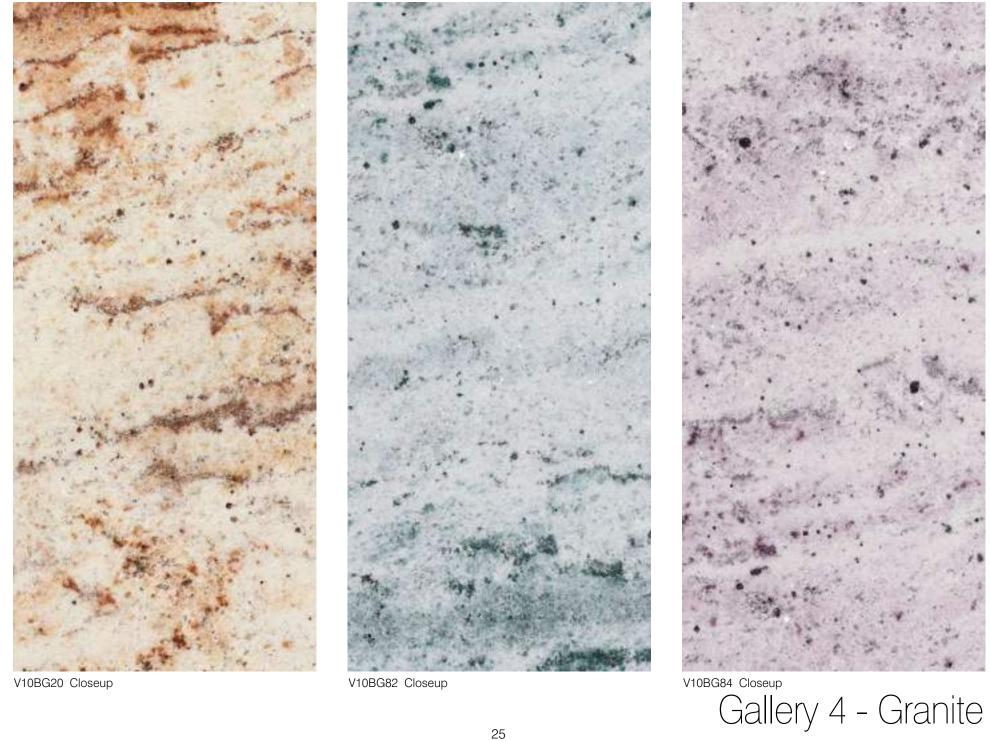



V10BG82 Shivakashi Granite Smoke



V10BG84 Shivakashi Granite Blush

Gallery 4 - Granite

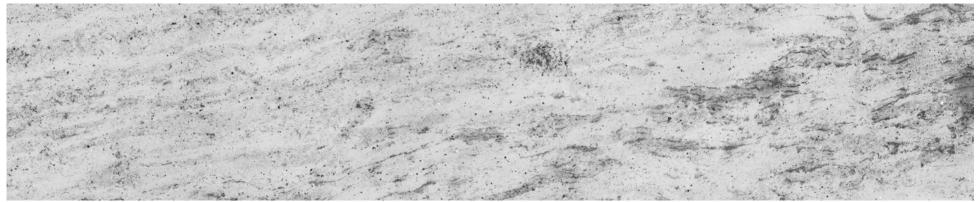




V10BG81 Shivakashi Granite Night Sky




V10BG83 Shivakashi Granite Moonlit Night



V10BG80 Shivakashi Granite Charcoal

Gallery 4 - Granite

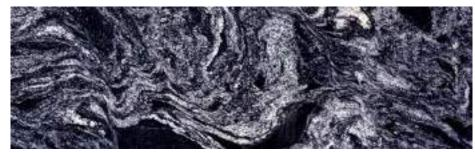




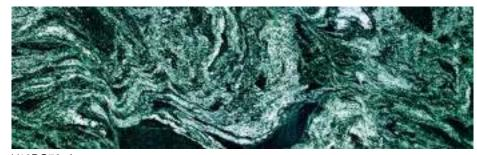
V10BG69 Seawave Granite Natural



V10BG96 Oil Slick



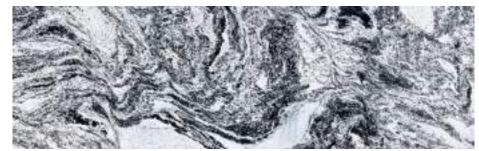
V10BG70 Black Ice



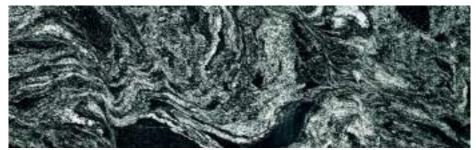
V10BG73 Aurora
Gallery 4 - Granite



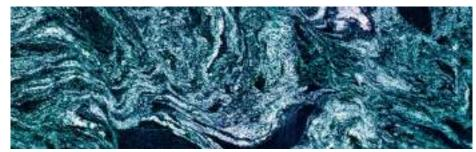
V10BG69 Seawave Granite Natural Closeup



V10BG74 Snowdrift



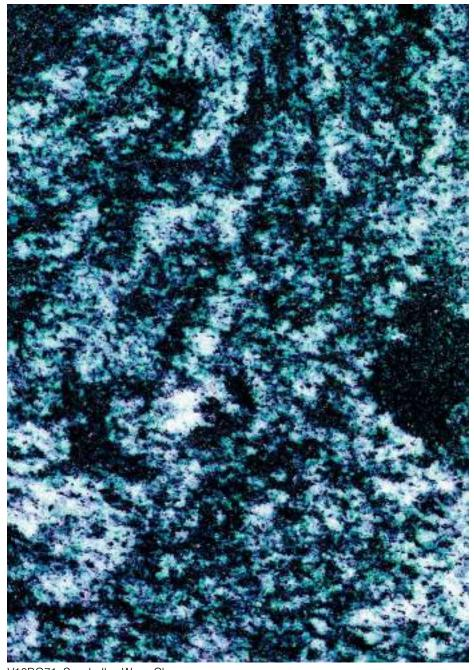
V10BG72 Volcanic Flow



V10BG71 Seychelles Wave



V10BG76 Fool's Gold



V10BG71 Seychelles Wave Closeup

Gallery 4 - Granite



V10BG93 Portuguese Limestone 3:2



V10BG95 Black Slate



V10BG108 Grey Slate Split Face

Gallery 5 - Slate and Limestone





V10BG93 Closeup

V10BG95 Closeup

Gallery 5 - Slate and Limestone

DIGITAL PRINTING ONTO GLASS

MAXIMUM SIZE 3100 x 1800

MAXIMUM THICKNESS 50mm 100kg

MAXIMUM WEIGHT UV Cured

INKS

ALL SUBSTRATES MUST BE PERFECTLY FLAT

PRINTING PROCESS	
Layer 1	Primer Application
Layer 2	Coloured Ink Application
Layer 3	White*
Layer 4	White*
Layer 5	White*

^{*}Number of layers may vary, subject to customer's application and light transmission required.

When customers supply their own image for printing, it is their responsibility to ensure that there is no copyright breach.

If required, a final proof will be forwarded to the customer for approval. No printing will commence until the customer confirms in writing to proceed.

Where the printed glass will be fitted onto a surface using adhesive, an aluminium foil backing will be applied. A low modulus clear silicone must be used.

It is advisable to inform us of the final application, in order that ink levels/layers can be correctly applied.

